

STRUCTURAL TECHNOLOGIES · DESIGN · TESTING · CODE EVALUATION

ENGINEERING EVALUATION REPORT

Date June 1, 2021 0093-1-2 File No.

> For QuickPanel Systems Inc.

Address 4115 72nd Ave SE, Calgary, AB T2C 2G5

Subject

QuickPanel Systems with Larson by Alucoil FR 4mm ACM NFPA 285 Fire Propagation Testing Results

Product Description

The product being evaluated is identified as an Aluminum Composite Material (ACM) exterior building cladding. The composite panel is nominally 4mm in thickness, composed of an inside and outside skin of nominal 0.5mm thick aluminum sheets bonded to a nominal 3mm thickness inner core of polyethylene with mineral (magnesium hydroxide) fire-retardant. Panels are fit in to QP Reveal aluminum horizontal and vertical track and fastened to the exterior wall framing.

Further details of the components of complete tested wall assembly are provided in the Evaluation section.

Evaluation

Testing of the wall assembly has been conducted in accordance with NFPA 285, Standard Fire Test Method for Evaluation of Fire Propagation Characteristics of Exterior Wall Assemblies Containing Combustible Components, 2019 edition, on November 6, 2020, at Intertek Elmendorf, TX location. Intertek is an independent testing laboratory accredited by the International Code Council Accreditation Service (IAS).

The test report concludes that the test assembly described herein met the conditions of acceptance of the test standard.

TEST SPECIMEN DESCRIPTION

Interior Wall Gypsum Sheathing

5/8 in. C1396 type X gypsum wallboard was used as the interior cladding and is fastened 24 in. on center (oc) horizontally and every 12 in. vertically in a staggered fashion.

Base Wall Framing

20 GA 3-5/8 in. deep steel studs spaced 24 in. oc with steel track fastened horizontally along the top and bottom of the window opening as well as on the top and bottom of the wall assembly. 4 pcf mineral fiber fire blocking stuffed at floor lines.

Exterior Wall Gypsum Sheathing

Densglass wallboard in 1/2 in. thickness was used as the exterior sheathing and was fastened 24 in. oc horizontally and every 12 in. vertically in a staggered fashion.

Exterior Insulation

One layer of 2 in. thick DuPont Thermax fastened at the corners and installed horizontally over studs with the vertical edges lining up over the studs. DuPont LiquidArmor flashing/sealant was applied over the board joints. Metal z-girts installed between the foam boards provided as framework for which the boards were situated.

Air Gap Between Insulation and ACM Panels

There was an approximate air gap of 1/2 in. between the exterior insulation and the ACM Panels.



BOCA ENGINEERING CO.

STRUCTURAL TECHNOLOGIES · DESIGN · TESTING · CODE EVALUATION

Exterior Cladding

4 mm Larson by Alucoil ACM Panels installed with QuickPanel Systems EasyTrim reveals system. Continuous perforated metal flashing was installed horizontally every 2-1/2 ft and designated as QP 1. Over the QP 1 the general horizontal REVEAL® Trim was fastened and designated as QP 30. All Weather sheathing tape was applied over the QP 1 and QP 30. Tremco® Spectrem®1 was applied between the QP 30 and the QuickPanel® ACM panel. The ACM panels were installed within the QP 30 trims. Offset approximately 1 ft for the centerline of the window opening was the vertical main wall REVEAL® Trim designated as QP 33 and was installed in similar fashion as the QP 30.

Window Flashing

18 GA steel flashing of dimensions 7 in horizontally with a 2 in vertical lip were used as the window flashing. The 2 in vertical lip was installed between the wall base frame and the interior sheathing.

Drawings of the tested assembly that appear in the test report are provided in the attachments of this report.

Source Documents

The published versions of the following sources, current on the date of this evaluation, were used as reference material to support the conclusions made:

1. NFPA 285-19 results: Intertek report G104467050SAT-001 R2, dated 12/08/20.

Signed

This report has been prepared and reviewed on behalf of BOCA by:

Chris Bowness, P.Eng., P.E.

2021-06-01

Date



ATTACHMENTS:

Test Assembly Drawings (6 pages)

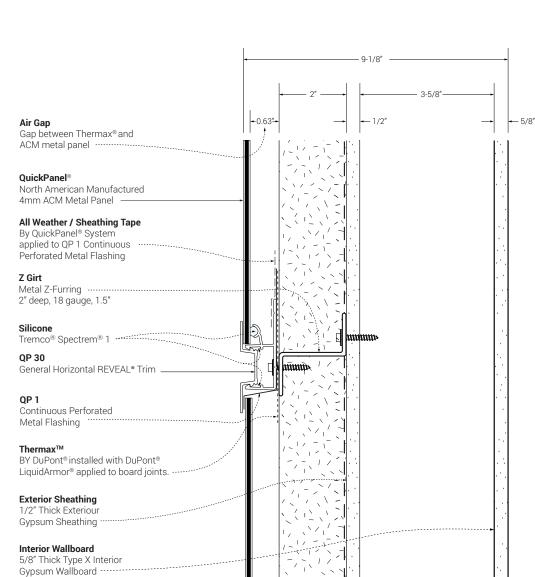
EVALUATION REPORT TERMS:

This report is a general evaluation of the testing standards as identified and applies only to the samples that were evaluated. It does not imply any endorsement or warranty, nor that the signatory Engineer is the Designer of Record of any construction project for which the information is used.

Steel Studs

Cold-Formed Metal Framing

3-5/8" deep, 20 gauge, spaced 24" on center





QUICKPANEL SYSTEM®

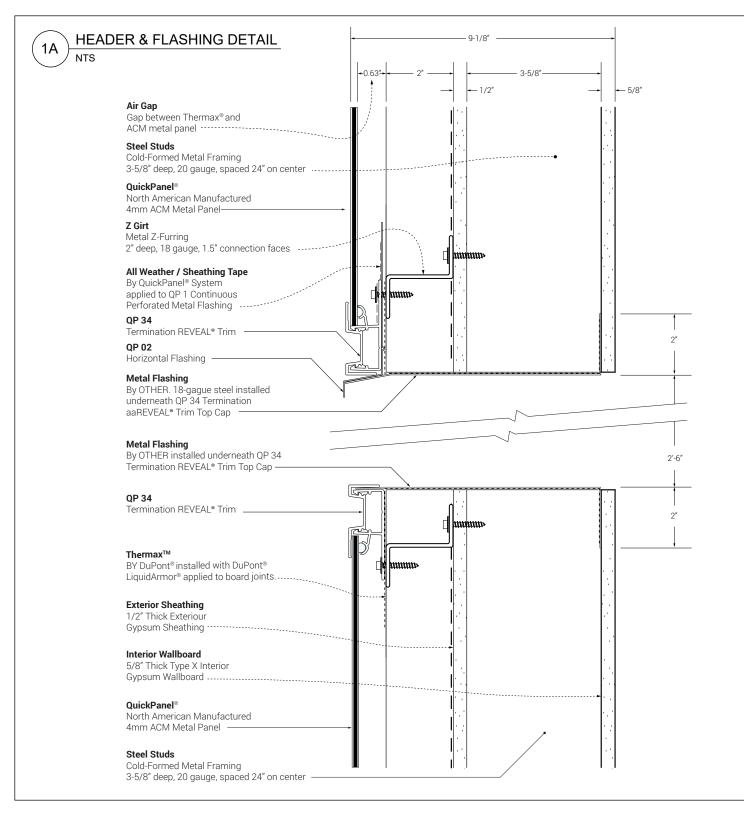
1-877-973-8746 www.quickpanels.com info@quickpanels.com

4mm ACM QuickPanel® Pressure-Equalized Rainscreen System

> by EasyTrim Reveals® Inc.

Scale: NTS

Date: 11-16-2020





QUICKPANEL SYSTEM®

1-877-973-8746 www.quickpanels.com info@quickpanels.com

4mm ACM QuickPanel® Pressure-Equalized Rainscreen System

> by EasyTrim Reveals* Inc.

Scale: NTS

Date: 11-16-2020





QUICKPANEL SYSTEM®

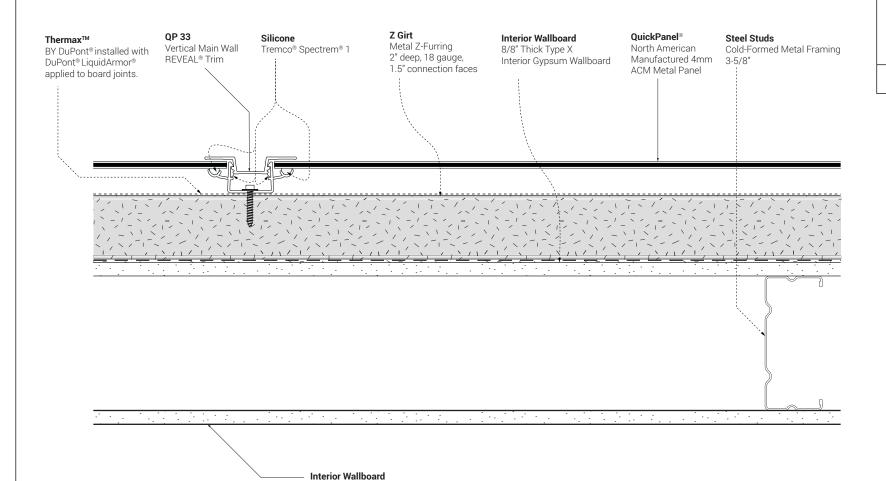
1-877-973-8746 www.quickpanels.com info@quickpanels.com

4mm ACM QuickPanel® Pressure-Equalized Rainscreen System

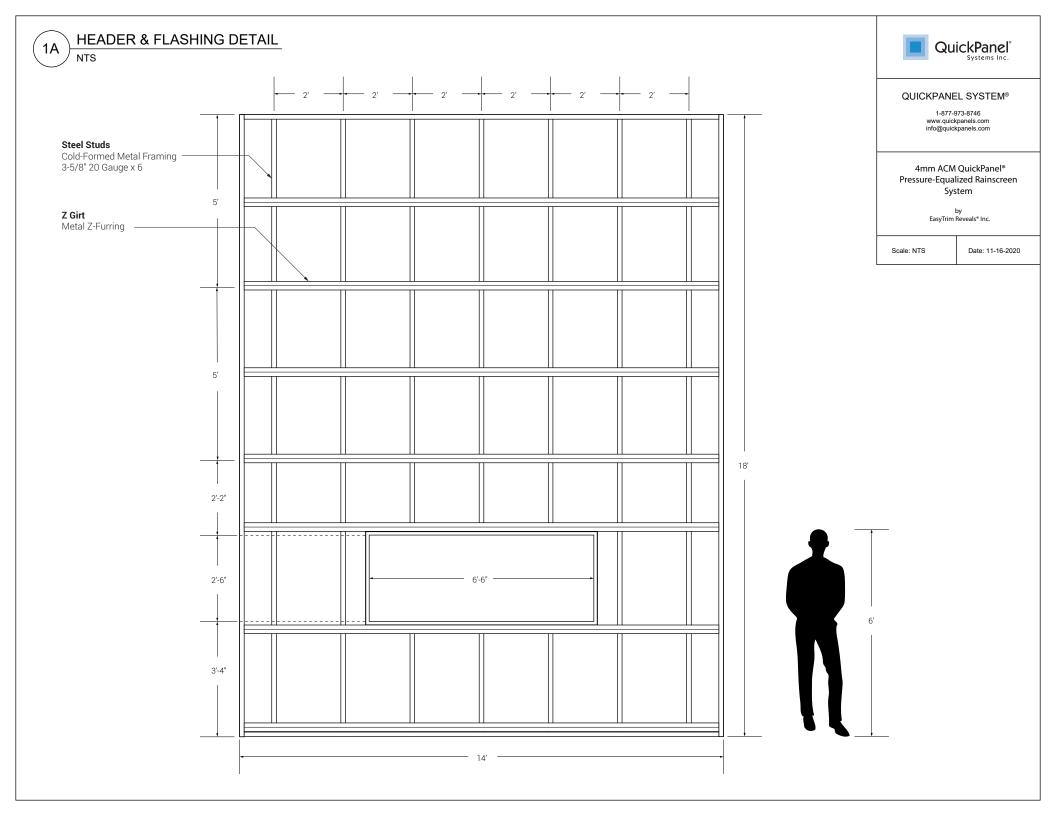
Gypsum Wall Board (Type Exsyrrim Reveals* Inc.

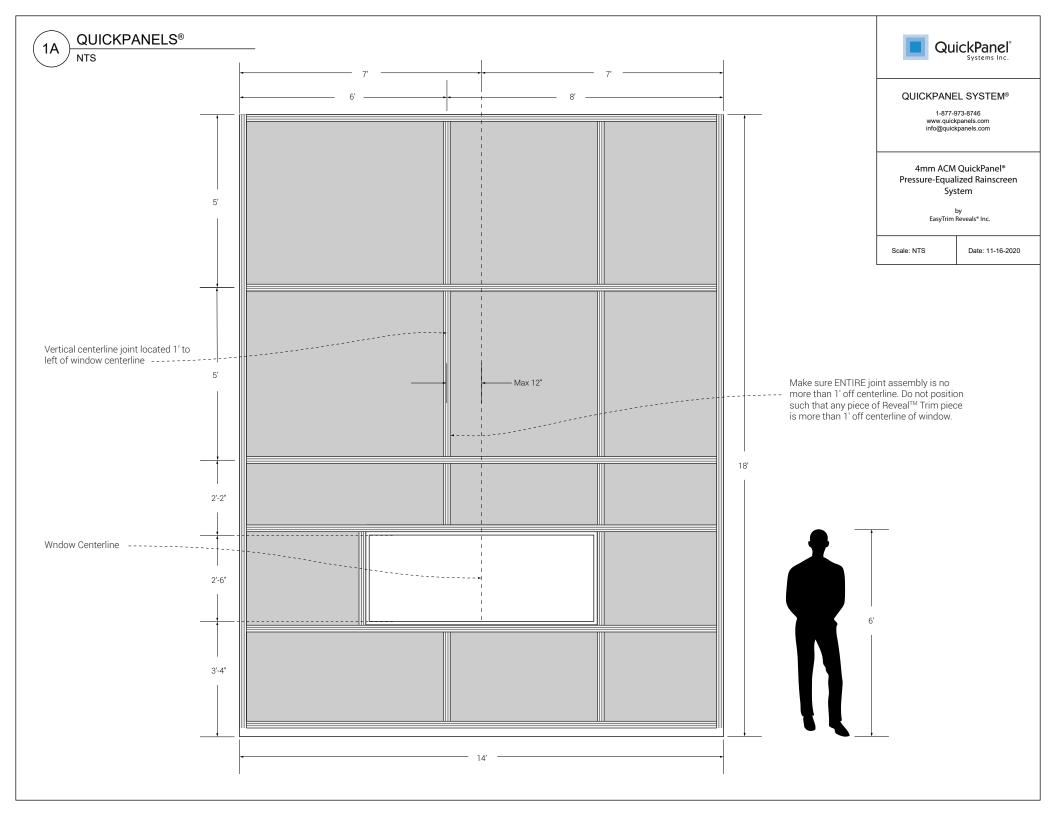
Scale: NTS

Date: 11-16-2020

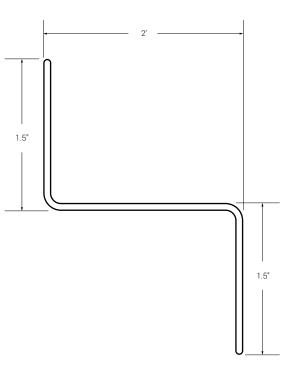


5/8" Thick Type X Interior Gypsum Wallboard





1A Z GIRT





QUICKPANEL SYSTEM®

1-877-973-8746 www.quickpanels.com info@quickpanels.com

4mm ACM QuickPanel® Pressure-Equalized Rainscreen System

> by EasyTrim Reveals® Inc.

Scale: NTS

Date: 11-16-2020